



X-Ray Grid



Radiography System



Software



Computed Radiography



Processor




X-Ray Accessories



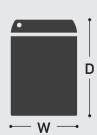
RF Treatment



Diagnostics



- · Crystal clear image quality
- · Compact, lightweight and wall-mountable to fit anywhere
- Superior scanning speed and process



Dimensions

D 803mm (31.6")

W 456mm (17.9")

H 134mm (5.4")







Cassette Sizes

35x43cm, 24x30cm and 18x24cm

(default option consists of two 35x43cm)

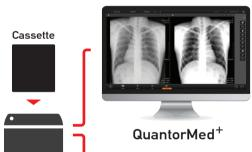
Auto-alignment after transportation

Specifications

70 large (35x43cm) plates per hour Available Speeds 50 large (35x43cm) plates per hour Resolution 16-bits per pixel, 65,535 graytones - FDA510(k), CE, UL, cUL, FCC Regulatory Approvals Not approved for mammography Simple and intuitive ExamVue Acquire Software DICOM store/send to any DICOM destination Annotations and study notes and measuring tools Cost savings by eliminating film and chemistry Increase productivity **Features** High quality images Wall mount option for limited space Automatic cassette and plate handling Temperature: 15~30°C (59~86°F) Temperature gradient 0.5°C/min **Operating Conditions** ■ Humidity: 15~95 RH Magnetic field: max 1,260 micro tesla

Quantor⁺ Imaging Software

for Medical & Veterinary





QuantorVet+

Next-generation touch-screen user interface

Streamlined intuitive workflow

Automation using DICOM work list server

Position auto-matching

Fast, high-quality image processing designed for CR

Full image manipulation functionality

Fast, easy image verification

Simple data management

Multi-tasking capabilities for maximum efficiency

Secure, high-speed local database for facilities without an information system

Full range of image distribution & output

Support various screen resolutions for notebook or tablet PCs





ExamVue CR PRO









www.vkforcesolutions.com
Email: sales@vkforcesolutions.com